20

0

-20 -40

-60

Jul/Aug/Sep

Current Year

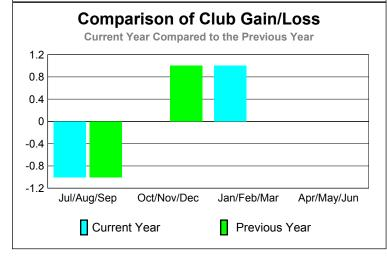


Location: PENNSYLVANIA GMT CA: 1 **GMT: STEVEN D SHERER**


Clubs

| | 2009-2010 | | | | 2008-2009 |
|-------------|----------------------------|-------------------------------|-----------------------------------|----------------------------------|----------------------------------|
| Month | New Club <u>Goal</u> | Actual New <u>Clubs</u> | Actual Dropped <u>Clubs</u> | Gain/ Loss of <u>Clubs</u> | Gain/ Loss of <u>Clubs</u> |
| Jul/Aug/Sep | 0 | 0 | -1 | -1 | -1 |
| Oct/Nov/Dec | 0 | 0 | 0 | 0 | 1 |
| Jan/Feb/Mar | 0 | 1 | 0 | 1 | 0 |
| Apr/May/Jun | 0 | 0 | 0 | 0 | 0 |
| Totals | 0 | 1 | -1 | 0 | 0 |

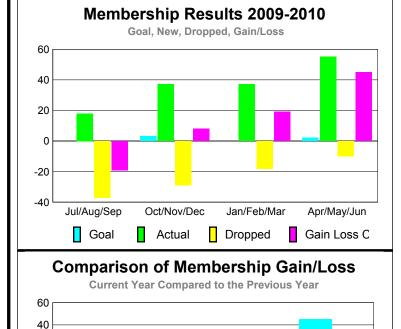
Club Results 2009-2010 Goal, New, Dropped, Gain/Loss 1.2 0.8 0.4 0 -0.4 -0.8 -1.2 Jul/Aug/Sep Oct/Nov/Dec Jan/Feb/Mar Others Goal Actual Dropped Gain Loss C



YTD Status Quo Clubs 2009-2010



MEMBERSHIP Membership Results <u>Membership</u> 2009-2010 2008-2009 Net Actual Actual Gain/ Gain/ Memb New Dropped Loss of Loss of Month Goal Memb Memb Memb **Memb** Jul/Aug/Sep 0 -37 -19 18 -45 Oct/Nov/Dec 3 37 -29 8 -15 Jan/Feb/Mar 37 -18 19 16 0 Apr/May/Jun 55 -10 45 14 Totals 147 -94 53 -30



Gender Comparison 2009-2010

Jan/Feb/Mar

Previous Year

Apr/May/Jun

Oct/Nov/Dec

